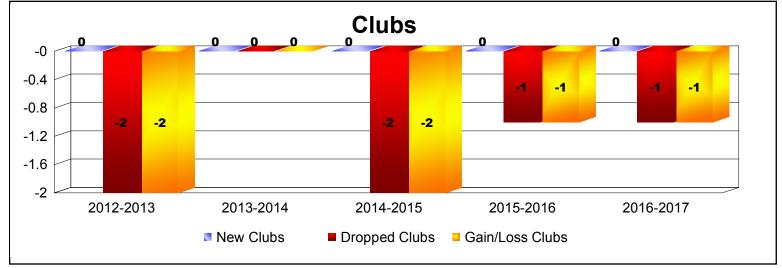
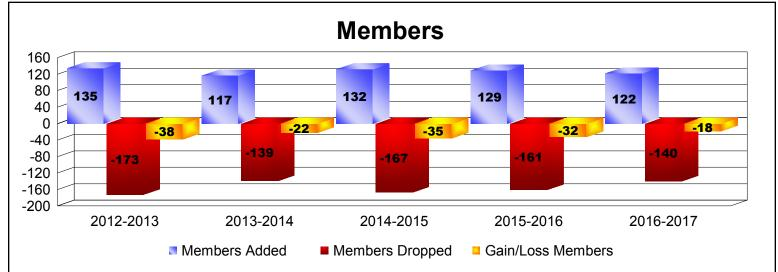
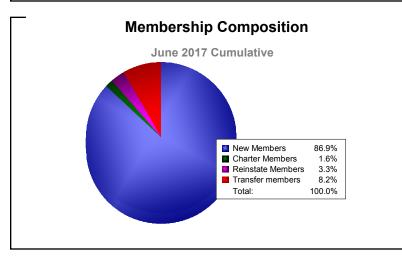
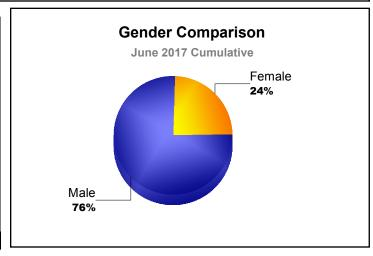
District 105SW As of June 2017 Cumulative

Year	New Clubs	Dropped Clubs	Gain/ Loss Clubs	New Members	Charter Members	Reinstate Members	Transfer Members	Total Member Added	Total Members Dropped	Gain/ Loss Members
2012-2013	0	-2	-2	117	1	7	10	135	-173	-38
2013-2014	0	0	0	104	0	2	11	117	-139	-22
2014-2015	0	-2	-2	110	0	3	19	132	-167	-35
2015-2016	0	-1	-1	108	0	3	18	129	-161	-32
2016-2017	0	-1	-1	106	2	4	10	122	-140	-18
Average	0	-1	-1	109	1	4	14	127	-156	-29









MBR0065 Page 1 of 1 7/21/2017 12:49:25PM